



# Electrical Wire and Cable Interconnect Technologies

SIGNAL · POWER · HIGH-SPEED ETHERNET · HARSH ENVIRONMENT



# Complete Vertical Integration: From Design Engineering to Component Part Manufacture and Assembly

Connector shells, plating, inserts, contacts, environmental seals, assembly and test all controlled in-house





- Largest connector engineering team and CNC metal turning operation in the high-rel interconnect industry
- Vertically integrated factories in Glendale, California; Bologna, Italy; and Mansfield, England



Glenair is ISO 9001:2008 and AS9100:2009 Rev. C certified and registered in North America; IRIS (International Railway Industry Standard), AS9100 SAE Aerospace and ISO 9001 certified and registered in Italy, and AS9100 certified and registered in the U.K.



# Glenair: Total Vertical Integration





## Our Commitment to Quality

Management
System
Certifications for
Quality



- **ISO 9001:** the worldwide recognized manufacturing quality system. All Glenair facilities are ISO 9001 certified.
- IRIS: this system is based on ISO 9001 with additional requirements for the railway sector. Glenair's Italian operation, located in Bologna, is certified to the IRIS standard for mass transit market interconnect technologies.
- EN 9100: also based on ISO 9001, this standard incorporates additional Aviation, Space and Defense industry language and requirements. Glenair UK and Glenair Italy's ISO 9001 quality systems are augmented by additional certification to EN9100.
- EN 9120: another system based on ISO 9001 with specific requirements on Aviation, Space and Defence industries. It covers all Glenair operations in relation to these three sectors.























- VG 95234, VG 95328, VG 95351, VG 96929, VG 96934: these are certifications for five product families. They certify that our family of products guarantee the minimum performance requirements laid down by the relevant standard. They are issued by an institution of the German Ministry of Defense (BAAINBw) and are recognized by military entities in all NATO countries.
- **UL:** Upon request, some connectors from the ITS Series can be marked as a "UL Recognized Component."
- **ATEX/IECEx:** Glenair is a qualified manufacturer of connectors for potential explosive zone use according to IEC/EN 60079.





■ ISO / IEC 17025: this Test Lab certification has been attained by Glenair's in-house test laboratory for a broad range of electrical and optical testing, including high voltage and high vib/shock









data communications and more.

he interconnection of power transmission cables in traction motors is a critical application. Conventional systems may employ bulky and inefficiently-sealed junction boxes for cable interconnection. Glenair offers a number of different special-purpose designs for traction motors and other power requirements on transit cars. Features such as integral mounting, robust environmental sealing, screw and/or lever-action mating, as well as compliance to transit industry standards such as IRIS, FST, and RoHS make Glenair the natural design partner and supplier to the worldwide mass transit / rail industry. The following pages present an overview of our most popular power and signal connector series, principally manufactured, tested, and qualified in our Bologna, Italy factory. Glenair delivers worldwide application engineering and support to the mass transit / rail industry with support teams located in every major market.

- Innovative screw and lever mated power connectors for mass transit / rail applications
- **Proven performance** and qualification credentials in hundreds of installations
- **IRIS International Railway Industry** Standard certified (Rev. 02, May 2009)

### **Power and Signal Connectors** for mass transit applications

### **IRT Rectangular Multipole Connectors**



#### SERIES IRT RECTANGULAR MULTIPOLE HIGH VOLTAGE TRACTION MOTOR CONNECTORS







The Glenair IRT series is a rectangular power connector for harsh environmental conditions.

Available with three, four and six contacts, typical for traction motor applications. Suitable for single cables AWG 4 – 373MCM (35 to 185 mmg). Working voltage up to 3000 Vcc.

Two mating systems offered:

- Screws, for light weight and reduced dimensions
- Lever system with secondary lock, easy-to-use in difficult positions.

The IRT Series is suitable for separated power cables, with or without shielding, ground body available with a copper plait.

Available with three different cable back-end styles:

- Metallic gland
- Clamp with strain relief
- EMC shield and gland

### **Series IRT Connector Selection Guide** Size 01 Size 02 Size 03 3 contacts, Screw Mating 4 contacts, Screw Mating 3 contacts, Lever Mating Size 04 Size 05 Size 06 3 contacts, Double-Lever Mating 4 contacts, Lever Mating 6 contacts, Stacked, Lever Mating

### Power and Signal Connectors for mass transit applications



### **UJ Series Power Joint Connector System**

junction boxes.

#### **UJ SERIES UNIPOLE POWER JOINT CONNECTOR SYSTEM**



The Glenair UJ Power Joint system allows connection of medium and high power cables without the need for bulky junction boxes. The UJ Power Joint System offers the same environmental protection with substantial size and weight savings and better temperature tolerance than






Head-to-head size comparison: UJ connector vs. junction box




	UJ Series	Junction Box
Dimensions	Small	Regular / Big
Weight	Light	Heavy
Protective Varnish	No	Yes
Modularity	Yes	No
Environmental	Yes	Yes
<b>Electrical Performance</b>	Yes	Yes
Cost Reduction	Yes	No
Temperature Range	High	Standard

### Easy 4-step mating



Step 1: mate terminal blocks with screw



Step 3: slide the waterproof gland with metal rings and compression gland into position behind the terminal block. Tighten the cable clamp.



Step 2: slide protective positioner into place to maintain correct terminal block positioning in plastic body



Step 4: repeat steps 2–3 for the other side. The assembly is complete.

### Power and Signal Connectors for mass transit applications

ITS 901 · ITS 500 · ITZ



### ITS 901 SERIES REVERSE BAYONET MULTI-POLE MEDIUM VOLTAGE JUMPER CONNECTORS



ITS 901 Series is the extension of the ITS Reverse Bayonet connector family, for power cables over AWG 1/0. Suitable for harsh environmental conditions, 901 Series Connectors accept cable from AWG 4 to 262 MCM (35 - 120 mmq), for current up to 450 Amps. Working voltage is from 800 - 1000 VAC. Available for single wires and multipole jacketed cables, with cable clamp or conduit.

Male contacts offer Finger Test Protection, Load Side (Receptacle or Plug). Long bayonet ramps, three polarization keys and rubber recovered coupling facilitate mating and unmating operations.

901 Series meet the most important rail requirements and specifications:

- Salt Spray Test Corrosion: 500 hours;
- 500 Mating Cycles;
- Shock and Vibrations for Under-Car and Car-To-Car Applications;
- IP67 Sealing (Coupled Connectors);
- Fire Resistant and RoHS Compliant Materials.

### ITS 500 SERIES REVERSE BAYONET SINGLE-POLE HIGH VOLTAGE JUMPER CONNECTORS



ITS 500 Series derives from the VG96929 Military Specification for Power Connectors. Suitable for harsh environmental conditions, ITS 500 accepts cable gauges AWG 3/0 to 444MCM (95-240 mmq), for current up to 750 Amps. Special insulator drawing allows high working voltage, up to 3000 Vcc. Suitable for jacketed cables, with or without conduit protection. Receptacle with finger protection (Load side).

ITS 500 meets the most important rail requirements and specifications:

- 500 Mating Cycles
- Salt Spray Test Corrosion: 500 hours
- Shock and Vibrations for Under-Car and Car-To-Car Applications
- IP67 Sealing (Coupled Connectors)
- Fire Resistant and RoHS Compliant Materials

### ITZ SERIES WITH RAPID-ADVANCE THREADED COUPLING



The ITZ connector series provides the same electrical characteristics as the IT and ITS families, but utilizes rapid-advance threaded coupling in place of bayonet coupling. Originally designed to be used on special amphibious military vehicles, the series evolved into a versatile railway and industrial connector, used where threaded coupling is desired. The ITZ connector series uses solder and crimp contacts in accordance with MIL-C-5015 and a trapezoidal threaded coupling system with rubber O-ring environmental seals.

- Aluminum alloy construction with electrodeposited (cataphoresis) black coating (F6)
- Copper alloy contacts, silver plated
- Oil-resistant synthetic rubber insulators and O-rings
- Temperature tolerance -55° to +125°C

### Power and Signal Connectors for mass transit applications

FR ITS · ITH · ITK



#### **FRITS SERIES**



FR ITS is the fire-resistant ITS connector series, designed with Flame, Smoke, and Toxicity-compliant insulating materials, FRITS is broadly utilized for environmental and non-environmental rail applications. More than 230 insert arrangements are available, from 1 to 150 contacts. FRITS connectors are RoHS-compliant, and IP67 environmentally sealed.

Available FRITS - STR backshells provide versatile locking of cables or wires into the connector, providing IP67 sealing and EMI/RFI termination.



FR-ITS STR backshell for EMI shielding and IP67 sealing

#### **ITH SERIES**



The ITH connector series is based on the MIL-C-5015 standard, but with improved reverse bayonet coupling. Rigid inserts and crimp contacts provide better electrical insulation and reduced assembly time. The 3-point, positive-locking reverse bayonet coupling mechanism provides easier mating in awkward positions, reliable resistance to vibration and shock, and prevents de-coupling. ITH connectors conform to the VG95234 standard, French (NFF 61030) electrical standards, as well as EEC compliance directives for electromagnetic compatibility. EMI shield termination accessories are available for both overall as well as individual wire shields.

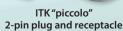
- Design IAW MIL-C-5015 and VG95234
- Temperature range -40°C to +100°C (conductive plating) or -55°C to +125°C (non-conductive plating)
- RoHS compliant
- Low fire hazard inserts, UL94V0 and NFF 16-102 compliant
- Halogen-free silicone rubber gaskets per NFF 16-102

### **ITK SERIES**



The high-temperature tolerant ITK series is a rugged reverse-bayonet mating connector that utilizes stainless steel connector shells and special high-temperature ceramic inserts. Compliant to EN 45545 standards, ITK connectors are capable of operation at +700°C for 15 minutes without electrical discontinuity.

- Ultra high-temperature tolerant ceramic inserts
- Stainless-steel construction
- EN 45545 compliant
- Operates at +700°C for 15 minutes, with no electrical discontinuity



### RUGGED

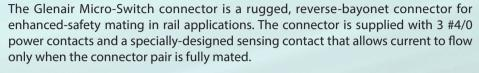
### Power and Signal Connectors for mass transit applications



### Micro-Switch · One Cable - Two Contacts · ERTMS

#### **MICRO-SWITCH CONNECTOR**

Receptacle connector with microswitch sensing contact



- 3 #4/0 contacts and 1 sensing contact
- Thermoplastic resin insert (UL94 V0)
- IP67 environmental sealing
- Sensing contact is suitable for standard cavity
- 4 Amps current rating
- Operating Temp: -30°C to +75°C
- Solder lug termination





The "One Cable - Two Contacts" system is a rugged, RFI-shielded connector design that divides the source power in a 70 mmq cable into two contacts of 35 mmq each, enabling the plug connector to divide and deliver RFI shielded power via two separate cables. Designs for additional contact gages and power requirements are available. Mated pairs are sealed to IP67.

### **ERTMS INTERCONNECTION SYSTEM**



Specially designed for utilization on the European Rail Traffic Management System, the ERTMS connector family offers plug connectors with integrated RFI shield termination backshells for complete electromagnetic compatibility when mated. Mated pairs offer IP67 environmental sealing.

### "STINGER" SYSTEM



The Stinger System connector is equipped with integrated short circuit contacts which will cut power should the single-pole power circuit be unmated under load. The push-pull connector incorporates a fully insulated (rubber covered) coupling nut for additional user safety. Three backshell/rear fitting options accommodate conduit, PG gland, or rubber-covered backshell.



### SERIES ITS & DERIVATIVES

Ruggedized circular power and signal connectors for high-speed, high-heat, and high-voltage mass transit applications

### **Circular Reverse-Bayonet and Threaded Coupling Connectors**

Series ITS - Reverse-Bayonet Power and Signal

Series ITS-RG - RadGrip™ Rubber Coupling Nut Circular

Series FRITS - Flame-Resistant Insert for Rail Applications

Series IT - Threaded Coupling Power and Signal

Series ITH - Rigid Insert / Mechanical Contact Retention

Series ITK - High-Temperature Ceramic

Series ITZ - Triple-Start Thread Power and Signal

Series IFO - Reverse-Bayonet Fiber Optic

Series IGE - High Current, Low Voltage Single Pole

Series 901- High Current Medium Voltage Circular

**Series 500 -** Reverse-Bayonet Single-Pole High Voltage **Series IPT -** Standard Bayonet Power and Signal

Series IPT-SE - Standard Bayonet Crimp Contact



- Dozens of proven connector technologies for harsh application environments
- Hundreds of power and signal contact arrangements (crimp and solder)
- Threaded, reverse bayonet, and innovative latch-and-lock coupling technologies
- Flame-resistant, caustic substance-free material choices for RoHS and other compliance standards





Series IT, ITS and derivative connector families are available with three plug coupling nut designs: Standard, Heavy-Duty/Arctic, and rubber-covered RadGrip™

### INDUSTRY STANDARD AND GLENAIR INNOVATIONS Industrial/Rail Power and Signal Connectors



### Circular Industrial/Rail Power and Signal Connectors: 5015 Type Derivatives




Series ITS Reverse-Bayonet



Series ITH Rigid Insert



Series IT
Threaded Coupling



Series ITZ Trapezoidal Threaded Coupling System



Series ITK
High-Temperature Ceramic
Insert



Seacrow Marine Bronze



Series 901 Multi-Pin High Voltage with Integrated Micro-Switch



Series 500 Single-Pole High Voltage



Series IGE Single-Pole Low Voltage



Winged ITS 901 Series

### High-Speed / Ruggedized Connectors for Industrial and Rail Applications



SuperSeal™ with RJ45 Ethernet



Series CX High-Speed Coaxial



Octobyte™ Ethernet Contact



Series IFO High-Speed Fiber Optic

### Series ITS-RG RadGrip™ Reinforced Rubber Coupling Nut Connectors



ITS-RG (Basic Black)



ITS-RG (Semper Tan)



ITS-RG (Fiber Optic Blue)



ITS-RG (Safety Red)



ITS-RG (Safety Orange)

11



system for Ethernet data applications

Clenair series ITH connectors with Ethernet-ready Octobyte™ contacts are available for the provision mental applications that depend on sealed environmental applications that depend on sealed environmental applications.

Glenair series ITH connectors with Ethernet-ready Octobyte™ contacts are available for harsh-environment mass transit applications that depend on sealed environmental (IP67) connector performance. Octobyte contacts, packaged in ruggedized ITH reverse-bayonet connectors, deliver both dedicated Ethernet datalink as well as mixed serial databus and power for high-speed data applications

Octobyte<sup>™</sup> contacts are vibration resistant and designed to work with Ethernet cables from CAT 5 to CAT 7A, MVB-WTB, and RG58 Coax. Reverse-bayonet ITH series connectors with Octobyte<sup>™</sup> contacts are easy and fast to assemble and deliver reliable locking performance in severe vibration and shock applications.



Tested for compliance IAW EN50173-1 standards for CAT5E and CAT7.

Proven performance in numerous rail applications (consult factory for references)



- For harsh-environment transit, industrial, or marine/ subsea applications
- RF Coax applications (RG58 and RG59U cables)
- High-speed interconnect solution for audio, video, and digital displays
- Qualified for use in safety systems, sensors, detection devices, and control panels
- Tested in accordance with: ISO F0 STP: CAT 7A EN50173-1 F600-STP: CAT 7 EN50173-1 D STP: CAT 5E

### The faster ruggedized Ethernet interconnect solution



#### OCTOBYTE CONTACTS FOR ETHERNET CAT 5 · CAT 6 · CAT 7 · COAX · MVB-WBT

How To Order Octobyte contacts									
Sample Part Numbe	r	Q	0	8	P	-A	B1	-xxx	-7A
<b>Product Series</b>	Octobyte contacts								
Contact Size	0 = contact size 0	0 = contact size 0							
Number of Contacts	<b>8</b> = 8 poles <b>4</b> = 4 pol	es (	<b>X</b> = (	Coax					
Contact Gender	P = Male S = Female								
Cable O.D. Range/ Coax Cable Type	<b>A</b> = O.D. 6-7 <b>B</b> = O.D. 7-8 <b>C</b> = O.D. 8-9 <b>RG58</b> = 50 Ohm <b>RG59U</b> = 75 Ohm [Coax only]								
Plating	B1 = gold plating						•		
Alternative Color (Cat 7A only)	G14 = Black G14GN = Green G14GY = Grey G14R = Red G14Y = Yellow Omit for standard								
Ethernet	<b>7A</b> = Cat 7A <b>AD</b> = Eth	nerne	t MVE	3 - WE	T Co	ntacts	On	nit for C	at 5



### **SERIES ITH CONNECTORS FOR OCTOBYTE CONTACTS**

### Reverse bayonetlock connectors

Rugged environmental performance — the perfect Octobyte packaging solution









Dozens of contact arrangements available including hybrid Octobyte, power, and signal.

- Rugged MIL-DTL-5015 type design with fast reverse bayonet coupling
- Rigid dielectric inserts with contact retention clips
- Positive lock technology provides reliable vibration and shock resistance
- Proven performance in even the most rugged applications
- Conforms to the European VG 95234 standard, French (NFF 61030) and British (BS 6853) electrical standards and EEC compliance directives
- Threaded coupling version available, contact factory for ordering information


Ethernet-ready Octobyte solutions for rail and transit applications are available as discrete contacts, packaged in rugged reverse-bayonet ITH series connectors, or as turnkey inside-the-box or environmental cable assemblies, tested and ready for immediate use.





# Ruggedized RJ45 and USB connectors for sealed environmental Ethernet performance

IP67 sealed connectors, robust insert-to-shell grounding, with a complete range of wire, cable, and circuit board terminations



MIL-DTL-38999 Series III with sealed RJ45



MIL-DTL-38999 Series III with USB jack and jumper



High-capacity, high-speed USB data stick

- Superior sealing—IP67 unmated—for complete system protection against water, sand and dust
- Highly durable RJ45 design, including enhanced operating temperature, increased life-cycle, and rugged vibration and shock performance
- Shielded/grounded coupler designs in both receptacle and plug connectors
- Crimp, solder-cup,
   PC tail, and Quadrax
   contact/wire termination
   options
- RJ45 plug and/or jack interface options available in Cat 5e or Cat 6a
- MIL-DTL-38999 type versions intermateable with other RJ45 fieldduty connectors

### Field RJ45 and USB Connectors



### **AVAILABLE TERMINATION OPTIONS**



### **SUPERSEAL™ CONNECTOR FAMILIES**



SuperSeal™ MIL-DTL-38999 Series III Type RJ45 Connectors and Cordsets plus NEW **Transient Voltage Suppression Solutions** 



SuperSeal™ MIL-DTL-38999 Series III Type



**USB 2.0 Connectors and Cordsets** 



ITS SuperSeal™ (5015 Intermountable) Reverse-Bayonet **RJ45 Connectors** 



NEW: ITS SuperSeal™ (5015 Intermountable) Reverse-Bayonet USB 2.0 Connectors



NEW: IPT SuperSeal™ MIL-DTL-26482 Type Bayonet RJ45 Connectors



NEW: IPT SuperSeal™ MIL-DTL-26482 Type **Bayonet USB Connectors** 



SuperSeal™ MIL-DTL-28840 Type RJ12/RJ45 and USB **Shipboard Connectors** 



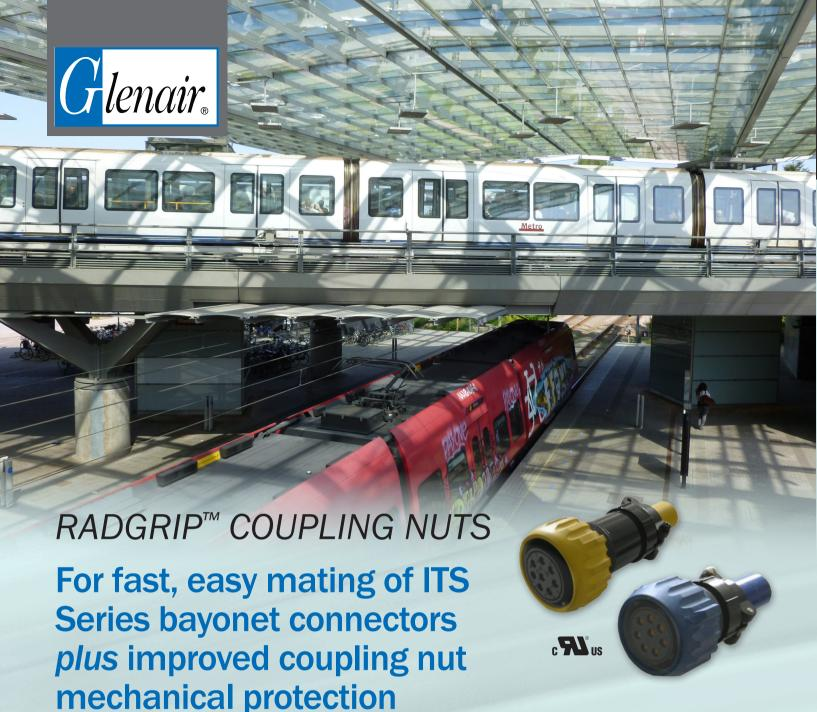
SuperSeal™ Series 801, 804 and 805 Mighty Mouse **Micro USB 2.0 Connectors** 



SuperSeal™ Series 801, 804 and 805 Mighty Mouse **RJ45 Connectors** 



SuperSeal™ Series 801, 804 and 805 Mighty Mouse Standard USB 2.0 Connectors



### Better grip, improved durability

Glenair ITS-RG Series connector plugs with RadGrip™ rubber coupling nut covers was developed for harsh environmental field applications. RadGrip™ covers feature wide, easy-to-grip castellations as well as a raised thumb tab. Built for maximum durability and mechanical protection of plug coupling nuts, RadGrip™ is the perfect solution for advanced protection against shock and other forms of mechanical damage. In addition, RadGrip™ facilitates rapid mating and demating of connectors, even when surfaces are contaminated with oil, dust, water and other fluids. The highly durable rubber compound may be specified in seven different colors for improved connector and cable identification.

Colors available: Black, Yellow, Red, Blue, Light Green, Orange and Grey.

### RadGrip<sup>™</sup> material specifications

IAW UNI-CEI 11170 - AFNOR NF-F 16101 - BSS 7239 - ASTME - 162, ASTM E-662 RadGrip™ covers adhere easily to Aluminum alloy, Stainless steel and Marine bronze.

- Fast, easy 1/4 turn bayonet coupling
- Ergonomically designed for use with gloves
- High Shock and Vibration Resistant
- Compatible with all Series ITS 5015 type connector shell sizes
- Durable chemicalresistant material
- Colored materials facilitate connector and cable identification and/ or connector phases

### RadGrip<sup>™</sup> Easy-Mate Rubber Covered Coupling Nut Connectors

### Straight and 90° Plugs

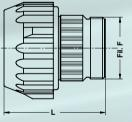


90° right-angle plug with cable gland



Straight plug with optional strain relief clamp. Consult factory for additional backshell options in the ITS-RG series

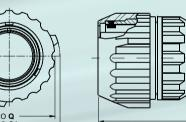
	Herrita Onlan								
	How To Order								
Sample Part Number	ITS	G	31	06	RGG	20-27	P	Υ	BI
Product Series	Reverse-Bayonet Coupling Connector								
Grounding Fingers	<b>G</b> = Grounding Fingers Omit for Standard								
Contact Type	<b>31</b> = Solder <b>41</b> = Crimp								
Shell Style	<b>06</b> = Straight Plug with Accessory Threa <b>08</b> = Plug with 90° Backshell	06 = Straight Plug with Accessory Threads 08 = Plug with 90° Backshell							
Connector/Backshell Class	RGG = Plug, environmental with rubber-covered coupling nut and cable gland RRG = Plug, environmental with rubber-covered coupling nut and rubber-covered EMI/RFI cable sealing backshell								
Shell Size/Insert Arrangement	See Catalog								
Contact Gender	P = Pin S = Socket								
Alternate Insert Rotation	Omit for Normal								
Color Code	BK = Black RD = Red YL = Yellow BL = Blue  OR = Orange LG = Light Green GY = Grey								



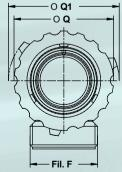
ITS-RGG (06) Straight Plug

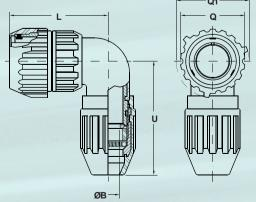


ITS-RGG (08) 90° Right-Angle Plug



ITS-RRG (06) Straight Plug with EMI/RFI Cable Sealing Backshell





ITS-RRG (08) 90° Right-Angle Plug with EMI/RFI Cable Sealing Backshell



### Rail Application Guide



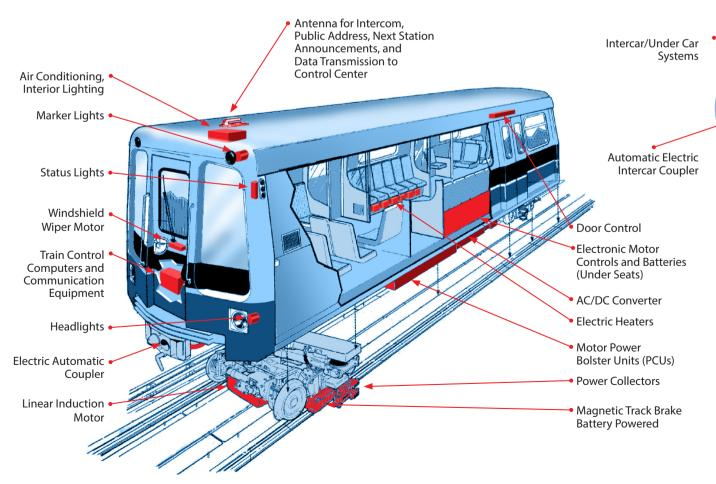
Glenair industrial/rail interconnect solutions are at home in a broad range of harsh-environment mass transit applications

Glenair is the world's only supplier of 5015 type (Series ITS reverse-bayonet) connectors that also manufactures a complete range of wire and cable protection systems such as this engine compartment conduit assembly.

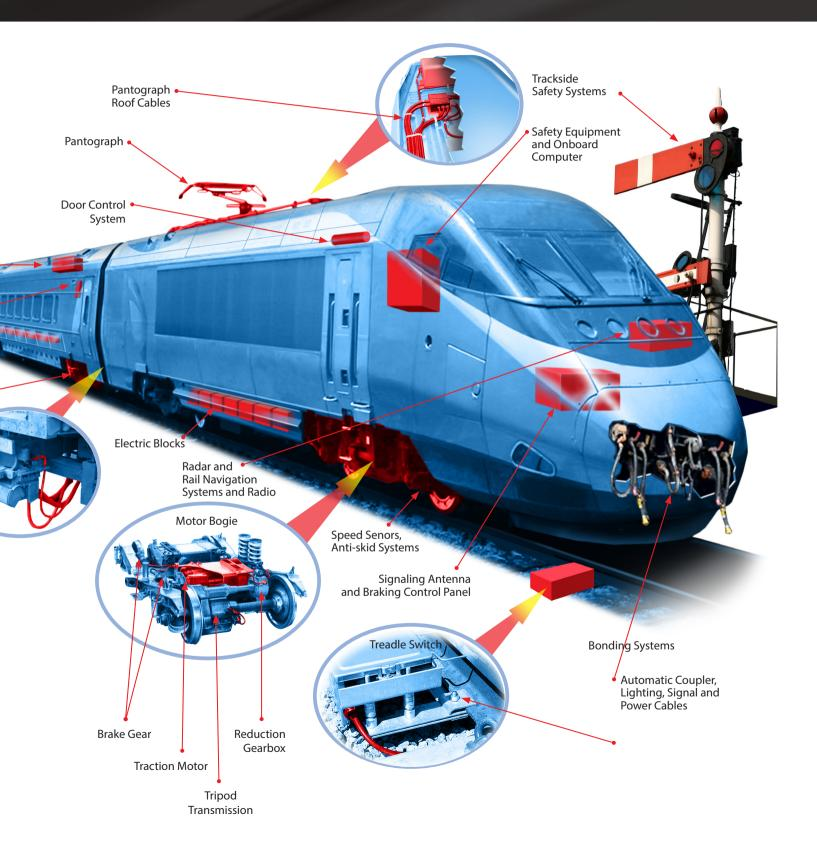
Air Conditioning and Cabin Entertainment Systems

Door Control Systems

Cabin Heating









### STANDARD AND SPECIAL DESIGN BACKSHELLS AND ACCESSORIES FOR RAIL CONNECTORS



### **Backshells and dust covers**



#### **COMPOSITE BACKSHELL DESIGNS**



Band-in-a-Can composite backshell



Split-shell low profile composite banding backshells



All-in-one booted "Piggyback" backshell



Isolated conductive ground path

### **COMMERCIAL CABLE CLAMP DESIGNS**



Broader range of plating options available



Composite Swing-Arm with keyed drop-in banding insert



Open-frame composite strain relief



Composite strain relief backshell

### **INNOVATIVE PROTECTIVE COVER DESIGNS**



Bean Rubber USB dustcaps



Self-locking, anti-decoupling protective covers



Mil-grade RF protective covers and accessories



Spring-loaded "flop-lid" protective cover

### STANDARD AND PRESSURE BOUNDARY FEED-THRUS



High-performance, weight saving composite feed-thrus



EMI/RFI split-shell metal feed-thru

- High-grade engineering thermoplastic or machined metal
- Six pressure-boundary feed-thru layouts with accommodation for 1 – 6 cables
- Split-shell jam nut versions with EMI/RFI shield termination porch
- O-ring sealed panel and box mounting interface
- Conductive and non-conductive finish options



### **Heat-shrink boots**

### for environmental sealing and strain relief



### HOT AND COLD SHRINK BOOTS AND TUBING FOR RUGGED ENVIRONMENTAL APPLICATIONS



### **SELECTED ENVIRONMENTAL SHRINK BOOT COLOR OPTIONS**



#### **PIGGYBACK SHRINK BOOT ADAPTERS**

**RFI** braid leads



### **HEAT SHRINK TERMINATION (HST) SLEEVES AND IN-LINE SINGLE-CIRCUIT SPLICE KITS**



© 2017 Glenair, Inc • 1211 Air Way, Glendale, CA 91201 • 818-247-6000 • www.glenair.com • U.S. CAGE code 06324 • Mass Transit Interconnect Technologies Dimensions in Inches (millimeters) are subject to change without notice.

crimp termination sleeve and heat shrink seal

outfitted with heat shrink termination grounds





urboFlex™ power distribution cables are constructed from highly flexible conductors and high-performance insulation to produce cables ideally suited for applications where flexibility, durability, and weight reduction are required. Amazingly durable and flexible—especially in cold weather—the 16 AWG to 450 MCM TurboFlex cable features high strand count rope lay inner conductors made with tin-, nickel- and silverplated copper. TurboFlex is jacketed with Glenair's unique Duralectric™ compound that provides outstanding flexibility and resistance to environmental and chemical exposure. Duralectric is also low smoke, zero halogen.

Long life and performance are critical in power distribution applications. TurboFlex, with its flexible conductors and durable jacket delivers both.



Ultra flexible rope lay construction





immediate, same-day shipment. No minimums!

**■** Duralectric<sup>™</sup> is the high-performance TurboFlex™ jacketing material perfectly suited for immersion, chemical or caustic fluid exposure, temperature extremes, UV radiation and more—available in a broad range of colors including safety orange

### TurboFlex® ultra-flexible power distribution cable







Bulk jacketed Duralectric® cable for harsh-environment power applications

How to Order TurboFlex®						
Sample Part Number	961	-001	-T	-G	-2	
Basic No.	TurboFlex with Duralectric Ja	cket				
Wall Thickness	<b>-001</b> = .125" <b>-002</b> = .093" <b>-003</b> = .062" <b>-004</b> = .032"					
Conductor Material	-T = Tin/Copper (-60 -150°C) -S = Silver/Copper (-60 -200°C) -N = Nickel/Copper (-60 -260°C)					
Wire Size	16 – 450 MCM AWG, consult factory					
Duralectric Jacket Color	0 = Black 1 = Desert Tan 2 - Red 3 = Orange 4 = Yellow 5 = Green 6 = Blue 7 = Violet 8 = Gray 9 = White					

#### **TURBOFLEX® - DURALECTRIC® APPLICATION SHOWCASE**



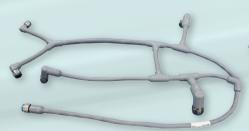
Duralectric® AutoShrink™ employed in environmental boots and sleeves



Shipboard application with Duralectric® jacketing and overmolding



Duralectric jacketing employed as conduit covering in topside naval applications



Aerospace overmolded cable assembly with rugged Duralectric® jacketing



TurboFlex® power pylon cable assembly with Duralectric® jacketing



TurboFlex® with Duralectric® jacketing ideally suited for equipment grounding

### DURALECTRIC

### CTRIC" HIGH-TEMP, HALOGEN-FREE, CHEMICALLY RESISTANT JACKETING

Duralectric\* is high-performance elastomeric material for use as wire insulation, cable jacketing, conduit jacketing, cable/conduit overmolding, and molded boots. Perfectly suited for immersion, chemical or caustic fluid exposure, temperature extremes, UV radiation and more.

- Service temperature range:
   -65°C to 225°C (Duralectric K:
   -110° to 225°C)
- Fire-resistant, Low Smoke-Zero Halogen (LSZH)
- Mil-aero and industrial fluidresistant
- Accelerated UV/sunlight resistant, 53 year equivalent exposure
- Ozone resistant IAW ASTM D518
- Moldable and extrudable



### **SERIES 72 ANNULAR CONVOLUTED BULK TUBING**

Water Williams
The second secon
Conduit colous in aludo standard block

Conduit colors include standard black, natural, blue, yellow, red, desert tan, and orange

	Conduit Tubing Material Choices
Kynar®	Flexible, thermally stabilized, resistant to harsh chemicals and radiation.  UV resistant, self-extinguishing, nontoxic and resistant to low-temperatures.  166° C temp. rating.
PVDF	Flexible and chemical/radiation resistant. Available in 4 colors plus standard black and natural. 150° C temperature rating.
G-FLEX Siltem	Lightweight, halogen-free, low toxicity, low smoke. 175° temperature rating. Ideal for harsh environment applications. Exceptional flexibility and crush resistance.

- Lightweight, flexible polymer-core materials and easy to install fittings, transitions and adapters
- A wide range of colors including safety orange and desert tan
- Internal and external braided shielding provides outstanding EMI/RFI, environmental, chemical and rodent protection
- User-installable or turnkey, factory-terminated assemblies



Any of Glenair's annular polymer-core tubings can be provided slit, for on-site installation or addition of wires in open wire loom applications.

Use the Wire Loom Tool for easy wire insertion

In-house manufacturing allows Glenair to design and fabricate non-standard shapes such as oval profile for specialized wire routing applications



Braid and jacketing options for EMI, chemical, environmental and rodent protection

### Polymer-core and metal-core wire protection conduit systems

### user-installable and factory-terminated



#### **GUARDIAN SERIES LIGHTWEIGHT COMPOSITE EASY-TO-INSTALL CONDUIT SYSTEM**



- Economical and easy to install. It's a snap!
- General duty, all-purpose wire protection
- O-ring equipped environmental sealing (splash-proof)
- Self-locking coupling nuts
- Band and shrink-boot ready
- Metal and composite thermoplastic materials



composite thermoplastic feedthru fitting



metal conduit-toconnector adapter



composite thermoplastic conduit-to-connector adapter



Direct-attach multibranch transitions





### Easy installation:

- **1.** Install pair of provided O-rings on the two forwardmost tubing convolutes
- 2. Insert tubing into fitting
- **3.** Run provided retaining clip into slot, aligned with the third convolution of conduit, behind the 2 O-rings.

### SERIES 74 HELICAL CONVOLUTED POLYMER-CORE TUBING AND FITTINGS



- Lightweight, flexible helical polymer-core materials and easy to install fittings, transitions and adapters
- Choice of five materials: ETFE, FEP, PFA, PTFE, and low-smoke, halogen-free PEEK
- Factory-terminated assemblies or user-installable configurations
- All popular part numbers in stock and ready for same-day shipment

### **SERIES 75 METAL-CORE CONDUIT AND FITTINGS**



- Choice of three materials: Brass, Stainless Steel, and Nickel Iron Alloy
- Turnkey, factory-terminated assemblies for harsh environments
- All materials deliver superior EMC performance as well as crush resistance and environmental sealing

### **TURNKEY FACTORY-TERMINATED POINT-TO-POINT AND MULTIBRANCH CONDUIT ASSEMBLIES**











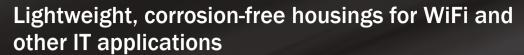


**Composite Interconnect Junction Boxes** 

Sealed, corrosion-free housings for IT and WiFi applications on modern trains and buses



### **CostSaver Composite Junction Boxes**







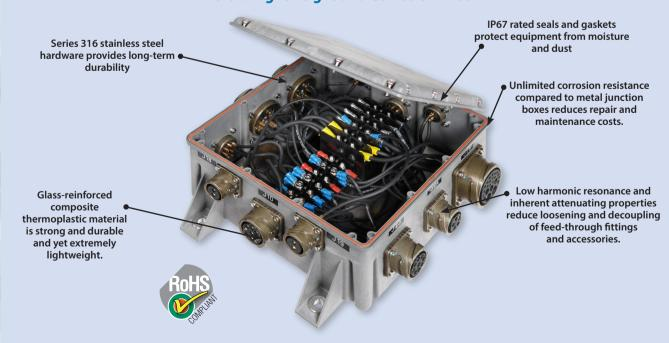
- Over a dozen different tooled sizes and shapes.
- Made-to-order configurations available—just ask.
- Extremely durable, corrosion-free, high temperature engineering composite thermoplastic
- Tested and qualified to U.S. Navy, UK MOD, transit, aircraft and marine applications

Glenair EMI/RFI CostSaver Composite Junction Box application—protecting and storing fiber optic media service loops

### Install it and forget it: Glenair corrosion-free EMI/RFI shielded composite junction boxes



### **Ultra-Lightweight and Corrosion-Free**



### **GROUNDING AND SHIELDING TECHNOLOGIES**

### EMI/RFI braided shielding, ground straps, and earth bond tooling





- Complete range of QQ-B-575B/A-A and ASTM B conductive braided shielding solutions
- High performance tubular fabric braided sleeving for every mechanical and wireprotection application requirement
- Broad range of lightweight as well as heavy-duty ground strap/bonding technologies
- Rail industry qualified earth bond tooling and ground studs

### World's largest selection of metal and fabric cable shields, ground straps, and tools

### 100-001 TUBULAR METAL BRAID QQ-B-575B/A-A-59569 ASTM B298 TIN COATED COPPER



How To Order						
Sample Part Number		100-001	Α	203	L	
Basic No.	Tin/Copper Braid					
Wire Gage Code	A = 36 AWG D = 30 AWG B = 34 AWG E = 38 AWG C = 32 AWG F = 28 AWG (consult factory)					
Braid Diameter No.	consult factory					
Lanyard Option	L = with lanyard Omit = no lanyard					

### 100-002 TUBULAR METAL BRAID QQ-B-575B/A-A-59569 ASTM B298 SILVER COATED COPPER



How To Order						
Sample Part Number		100-002	A	203	L	
Basic No.	Silver/Copper Braid					
Wire Gage Code		B = 34 AWG (consult factory) D = 30 AWG (consult factory)				
Braid Diameter No.	consult factory					
Lanyard Option	L = with lanyard Omit = n	o lanyard				

### 100-003 TUBULAR METAL BRAID ASTM B355 CLASS 4 OFHC NICKEL PLATED COPPER



How To Order						
Sample Part Number		100-003	Α	203		
Basic No.	Nickel/Copper Braid					
Wire Gage Code	A = 36 AWG B = 34 AWG C = 32 AWG (consult factory) D = 30 AWG (consult factory)					
Braid Diameter No.	consult factory					
Lanyard Option	L = with lanyard Omit = no lanyard					

### **GROUNDING AND SHIELDING TECHNOLOGIES**

### EMI/RFI braided shielding, ground straps, and earth bond tooling




#### FABRIC BRAIDED SLEEVING FOR NON-ENVIRONMENTAL WIRE AND CABLE PROTECTION



	Non-Environmental Fabric Braided Sleeving Types					
Series No.	Туре					
100-022	PTFE glass tubular braided sleeving					
102-001 and -002	Polyethelene expandable fabric tubular braided sleeving; black, green, red, white, and yellow					
102-020, -021, -022 and -023	Halar expandable fabric tubular braided sleeving, white or black, with and without tracers					
102-073	Dacron tubular braid, black					
103-013	Nomex tubular braid; black, white, red, green, gray, and desert tan					
102-051	PEEK tubular braid, black					
102-061	Teflon tubular braid, clear and natural					
102-071	Kevlar tubular braid, natural					
102-072	Nylon tubular braid, black					

### **BRAIDED GROUNDING STRAPS**



Lightweight ArmorLite™ microfilamentGeneral duty, configurable ground Heavy-duty 3-layer configuration ground straps straps

Special application materials, jacketing, and lug configurations

### GroundControl™ **EARTH BOND SYSTEM**




One-hand operation and ram retract mechanism actuated by release trigger

### MasterWrap™



Flexible, field-installable/repairable sideentry EMI/RFI shielding with ArmorLite™ technology



Spot-coverage mesh tape in lightweight ArmorLite<sup>™</sup> or Nomex braid material



### **Band-Master ATS®**

**EMI/RFI Shield Termination System** 

Quick, easy, cost-effective and highly reliable termination of braided metallic shielding or fabric braid to connectors and backshells

Band-Master ATS® is the advanced termination system for interconnect cable shielding. The unique low profile and smooth inside diameter of the one-piece type 304 austenitic stainless steel clamping band virtually eliminates RFI/EMI/EMP leakage paths. The lock maintains constant tension under extreme environmental conditions. Band-Master ATS® bands have passed severe shock, vibration and thermal cycle testing with negligible deterioration of shell conductivity.

- Precision hand-held tool and bands deliver reliable, repeatable performance
- Integrated digital counter aids in identifying calibration intervals
- Single-piece stainless steel bands in various sizes and lengths
- Clamp both small and large diameters easily and reliably
- Qualified for both military and commercial programs

### BAND-MASTER ATS® ADVANCED TERMINATION SYSTEM



Easy-to-use manual tools with built-in calibration counter



High-volume pneumatic tool for bench use



Save time and tool maintenance costs with the Glenair band tool calibration system

### **EMI/RFI Shield Termination System**

### The advanced termination system for interconnect cable shielding

#### **Band-Master ATS® Manual Tool Selection**



#### 601-100 Hand Tool for Standard Bands

The 601-100 Standard Band-Master ATS $^{\circ}$  Tool weighs 1.18 lbs., and is designed for standard .24" width clamping bands in a tension range from 100 to 180 lbs. Calibrate at 150 lbs.  $\pm$  5 lbs. for most shield terminations. Tool and band should never be lubricated.



### 601-101 Hand Tool for Micro Bands

The 601-101 Micro Band-Master ATS® Tool weighs 1.18 lbs., and is designed for micro .120" width clamping bands in a tension range from 50 to 85 lbs. Calibrate at 80 lbs ±5 lbs. for most shield terminations. Tool and band should never be lubricated.



#### 601-108 Hand Tool for Nano Bands

The 601-108 Nano Band-Master ATS $^{\circ}$  Tool weighs 1.18 lbs., and is designed for nano .075" width clamping bands in a tension range from 20 to 50 lbs. Calibrate at 50 lbs.  $\pm$  3 lbs. for most shield terminations. Tool and band should never be lubricated.



#### 601-109 Hand Tool for Slim Standard Bands

The 601-109 Slim Standard Band-Master ATS $^{\circ}$  Tool weighs 1.2 lbs., and is designed for slim standard .24" width clamping bands in a tension range from 50 to 100 lbs. Calibrate at 100 lbs.  $\pm$  5 lbs. for most shield terminations. Tool and band should never be lubricated.

**Band-Master ATS® Band Selection** 



3 lengths and 3 widths of EMI braid termination bands plus new slim standard bands for size and weight savings—50% lighter and lower-profile than standard bands.

	Len	gth	Part Number		Part Number		Fits Dia	ameter
Bands	in.	mm.	Flat	Pre-Coiled	in.	mm.		
Short Standard Band	9.0	228.6	601-005	601-006	1.0	25.4		
Medium Standard Band	14.0	355.6	601-040	601-041	1.8	47.8		
Long Standard Band	18.0	457.2	601-049	601-050	2.5	63.5		
Short Micro Band	5.0	127.0	601-024	601-025	0.5	12.7		
Medium Micro Band	8.0	203.2	601-060	601-061	.88	22.4		
Long Micro Band	14.0	355.6	601-064	601-065	1.8	47.8		
Short Nano Band	6.0	152.4	601-500	601-501	.60	15.2		
Medium Nano Band	9.0	228.6	601-504	601-505	.94	23.9		
Long Nano Band	14.0	355.6	601-508	601-509	1.8	47.8		
Short Slim Standard Band	9.0	228.6	601-570	601-571	1.0	25.4		
Medium Slim Standard Band	14.25	362.0	601-572	601-573	1.8	47.8		

### Ultra-high performance reverse-bayonet power connectors



### Super ITS™

peverse-bayonet derivatives of MIL-DTL-5015 (VG95234) connectors have long been referred for their rapid mating and rugged resistance to vibration and shock in harsh environment applications such as mass transit, rail, and military vehicles. Now Glenair introduces an ultra high-performance version of the reverse-bayonet 5015 power connector called the Super ITS. This series is designed for high-ampacity applications where low insertion force LouverBand type contacts, mechanical contact retention, broad temperature tolerance, and superior connector and wire sealing is required. Super ITS is an extremely durable and environmentally-sealed connector, designed in accordance with legacy MIL-C-5015, EN50124, and VDE 0110-1 requirements. Unlike conventional 5015-type connectors designed for industrial and rail applications, the Super ITS offers uncompromising electrical, mechanical, and environmental performance—including 2000 mating cycles. Designed for extreme harsh environments such as are found in heavy industries, mining, military vehicles, offshore and shipboard applications, the Super ITS delivers contact and wire support from #16 to 2/0 and 1 mmg - 70 mmg respectively. With ampacity up to 350 amps, and a max working voltage of 2450 VCC / 1750 VCA, the Super ITS represents the ultimate in industrial power interconnection.

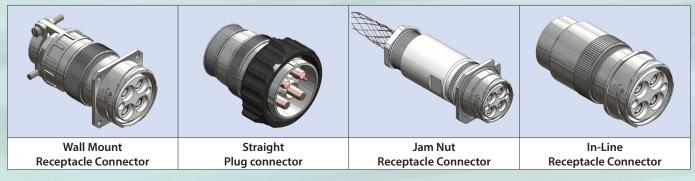
Performance Comparison: ITS vs. Series 921 Super ITS							
	ITS	Series 921 Super ITS					
Mating Cycles	500	2000					
Mating Face Sealing	FRONT O-RING	SEALING O-RING					
Polarization Key	NO	YES					
Power Contacts	COPPER ALLOY	LOUVER BAND, HIGHER AMPACITY, L.I.F.					
Insert	RUBBER	HIGH TEMP/RIGID INSERT + INTERNAL CLIP					
Grommet	RUBBER	INDIVIDUAL CONTACT SEAL (Silicon)					
Hard Anodization	NO	YES					
Temperature Range	-55 / +125°C	-55 / +180°C					
Working Voltage	MIL-C-5015	MIL-C-5015, EN50124, VDE 0110-1					



- Low insertion force, high-ampacity frontrelease contacts
- Rigid insulator with internal retention clip
- Aluminum, stainless steel or marine bronze shells with polarization keys
- Connector O-ring and individual wire sealing grommets
- High temperature range: -55° to +180°C
- 2000 mating cycles



### **PRODUCT SELECTION GUIDE**



### PowerTrip®

### The power connector for extreme environments







Lightweight plug with ratcheting coupling nut and LouverBand

Keved receptacle with superior sealing and EMI shielding



### PowerTrip®

- Fast, easy mating with triple-start ACME thread: 360° turn for full mating
- Reduced size and weight compared to 5015/VG95234 solutions
- LouverBand sockets for improved current ratings and longer life, up to 2000 mating
- Splined backshell interface for improved backshell attachment and EMI shielding
- Ratcheting coupling nut for secure mating
- Operating temperature -65° C to +200° C
- Hermetic and filter options available

The Series 970 PowerTrip® offers improved performance compared to standard 5015 type power connectors: higher density and lighter weight packaging, rapid mating and demating triple-start threaded coupling, and extremely rugged splined and threaded backshell attachment interface

### **SERIES 970 POWERTRIP® CONNECTOR STYLES**













Plug

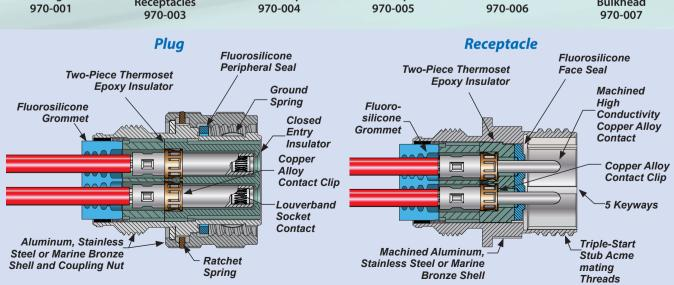
**Square Flange** Receptacles

**Jam Nut Receptacles** 

**Cable Receptacles** 

Feed-Thru Bulkhead 970-006

Hermetic Feed-Thru Bulkhead











### **LED LIGHTS AND LIGHT SIGNALING SYSTEMS**

LED devices are designed to be installed in all compartments, from coaches to locomotives. Case and electronic components can be customized.

Test Equipment

- Case: Aluminum
- Source: 18-36Vdc
- Working Temperature: -25/+70°C
- Standards: EN50155; UNI CEI 11170

### **LIGHT BUTTONS**

Circular and rectangular devices, timed or not, with writing in relief for blind persons. Pictographs and case can be customized. Programmable, with LED light source.

- Case: Aluminum
- Source: 18-36Vdc
- Working Temperature: -25/+70°C
- Standards: EN50155; UNI CEI 11170

### **SPECIAL-USE BUTTONS**

Circular and rectangular devices, timed or not, with writing in relief for blind persons. Pictographs and case can be customized. Programmable, with LED light source.

- Case: Aluminum
- Source: 18-36Vdc
- Working Temperature: -25/+70°C
- Standards: EN50155; UNI CEI 11170

### Signal and Lighting Systems

### for mass transit





### **WARNING LED LIGHT PANELS**

Panels are designed with LED lights. Number of lights, case and pictographs can be customized.

 Case: Aluminum Source: 18-36Vdc

 Working Temperature: -25/+70°C Standards: EN50155; UNI CEI 11170



### **LED LIGHT INFORMATION PANELS**

Number of lights, case and pictographs can be customized.

 Case: Aluminum • Source: 18-36Vdc

 Working Temperature: -25/+70°C Standards: EN50155; UNI CEI 11170



### **INTERCOM SYSTEMS**

Customizable intercom units designed as communication system between coaches and between coaches and locomotives.

Case: Aluminum • Painting: Epoxy paint

Source: 18-36Vdc

 Working Temperature: -25/+70°C Standards: EN50155; UNI CEI 11170



### **SIGNAL DEVICES**

Signaling units designed for heavy duty conditions, when long life and high reliability are required. LED light source. The Ground Signal Device is available with fixed lights.

Ground Signal; Modular High Signal; Permissive and Directional Signals

 Case: Fiberglass Color: Black

Source: 150Vac

 Working Temperature: -25/+80°C Mechanical Degree Protection: IP54 Standards: EN50155; UNI CEI 11170





### **SENSORS**



### **TEST EQUIPMENT**





### **MISSION-CRITICAL**

# lenair. INTERCONNECT SOLUTIONS

### Glenair, Inc.

1211 Air Way • Glendale, California • 91201-2497 Telephone: 818-247-6000 • Fax: 818-500-9912 • sales@glenair.com www.glenair.com

**Glenair Power** Telephone: **Products Group** 203-741-1115 Facsimile: 20 Sterling Drive Wallingford, CT 203-741-0053 06492 sales@glenair.com

**Glenair Microway Systems** Telephone: 7000 North Lawndale Avenue 847-679-8833 Lincolnwood, IL Facsimile: 847-679-8849 60712

**Glenair Electric GmbH** Telephone: Schaberweg 28 06172 / 68 16 0 61348 Bad Homburg Facsimile: 06172 / 68 16 90 Germany info@glenair.de

Glenair Italia S.p.A. Telephone: Via Del Lavoro, 7 +39-051-782811 40057 Ouarto Inferiore -Facsimile: Granarolo dell'Emilia +39-051-782259 Bologna, Italy info@glenair.it

**Glenair Korea** Telephone: B-1304 Gunpo IT Valley +82-31-8068-1090 148 Gosan-Ro, Gunpo-Si Facsimile: Kyunggi-Do, Korea +82-31-8068-1092 435-733 sales@glenair.kr

Glenair UK Ltd Telephone: 40 Lower Oakham Way +44-1623-638100 Oakham Business Park Facsimile: Mansfield, Notts +44-1623-638111 NG18 5BY England sales@glenair.co.uk

**Glenair Nordic AB** Telephone: +46-8-50550000 Gustav III: S Boulevard 46 sales@glenair.se SE-169 27 Solna Sweden

Glenair Iberica Telephone: +34-925-89-29-88 C/La Vega, 16 45612 Velada Facsimile: +34-925-89-29-87 Spain sales@glenair.es

Glenair France SARL Telephone: +33-5-34-40-97-40 7, Avenue Parmentier Immeuble Central Parc #2 Facsimile: 31200 Toulouse +33-5-61-47-86-10 France sales@glenair.fr

© 2017 Glenair, Inc.

Printed in U.S.A.